## Ecological Drive Assist System (Eco Assist™) -

The system monitors your driving style, then provides real-time feedback you can use to develop a style that maximizes fuel economy. It is always on and consists of the: ECO Guide (in the MID), Ambient Meter, ECON Mode button, and the ECON indicator.

### **ECON On Mode**

Helps you further maximize your fuel economy by modifying some vehicle function.

## To use ECON On Mode:

1. Press the ECON Button.



2. The ECON Mode Indicator Illuminates.





3. Check the MID.



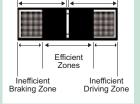
4. Press the Info Button and toggle to the Eco Guide Feedback Monitor.

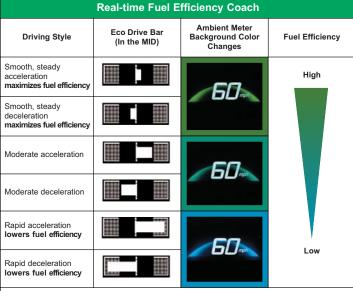


### Driver Feedback



Deceleration Acceleration





#### Goals:

- · Keep the Eco Drive bar near the center.
- Keep the Ambient Meter at GREEN.
- Develop a driving style that maximizes fuel efficiency.

## ECO Assist Scoring

Eco Assist scoring monitors the fuel efficiency of your driving style in real time and converts results into leaves, which are displayed on a series of five "plant" icons on the MID screen.







Make sure the MID shows the Eco Guide Monitor on the display to view your Eco Assist score in real time.



As you drive, you will earn leaves if you drive in a fuel efficient manner, and lose them if you drive inefficiently.





When you turn the ignition off, your drive cycle and lifetime score are displayed on the MID.







reach a new stage, a Stage Up Recognition icon will briefly appear on the MID. When you reach the highest ranking, a Trophy icon will briefly appear.

Each time vou



## Auto Idle Stop -

Under certain conditions, the Auto Idle Stop system will shut the engine off at a stop in order to maximize fuel efficiency.




**Note:** The Auto Idle Stop will not function if you come to a stop while driving with the transmission in a position other than "D".

# IMA Charge/Assist Gauge ———

This gauge shows the status of the Integrated Motor Assist (IMA).

The gauge shows you when the IMA battery is assisting the engine or charging.

**Note:** The IMA may not operate all the time if it is extremely hot or cold outside.





Check your owner's manual for additional information and instructions.

Eco Assist™/Auto Idle Stop/Charge Assist