
PANDORA®

Play and operate Pandora streaming radio from your iPhone® through your vehicle's audio system. Standard data rates apply.

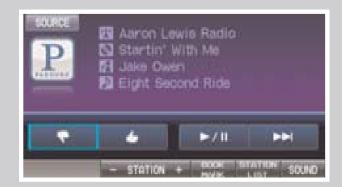
Playing Pandora

Pull out the USB adapter cable from the center console.
Connect your phone using a USB dock connector.






3. From the audio screen, **select** items such as Station List, Like/Dislike, and Pause/Resume.*



2. **Open** Pandora from your phone. **Press** SOURCE or CD/XM until Pandora mode appears and streaming begins.







Notes:

- If Pandora is not selected from your phone, iPod music is played.
- Press the Home button on your iPhone to switch from Pandora to iPod. To play Pandora again, you must reopen the app from your phone.
- If you cannot operate Pandora through the audio system, it may be streaming through *Bluetooth®* Audio. Make sure Pandora mode on your audio system is selected. If Pandora still does not operate, you may have to reconnect the cable.
- Only connect your phone when your vehicle is stopped.

*Menu functions not available on all phones iPhone is a registered trademark of Apple Computer, Inc., registered in the U.S. and other countries.