ECO ASSISTIM

Provides various ways to monitor your fuel efficiency and driving style.

Activating the ECON Mode










2. The ECON mode indicator comes on.




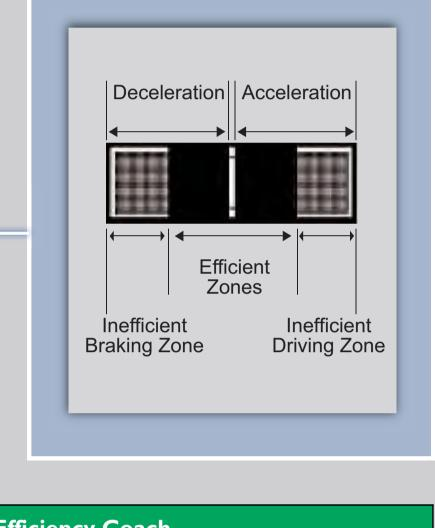
4. Press either INFO (▲/▼) button and toggle to the Ecological Drive Display. eco



Note: When turned on, performance of the vehicle's engine, transmission, cruise control, and air conditioning system are adjusted to maximize fuel efficiency.

Driver Feedback





Real-time ruer Emclency Coach			
Driving Style	Eco Drive Bar (on the MID)	Ambient Meter Background Color Changes	Fuel Efficiency
Smooth, steady acceleration maximizes fuel efficiency		CEO.	High
Smooth, steady deceleration maximizes fuel efficiency			
Moderate acceleration		60	
Moderate deceleration			
Rapid acceleration lowers fuel efficiency		(FII)	
Rapid deceleration lowers fuel efficiency			Low
 Goals: Keep the Eco Drive bar near the center. Keep the Ambient Meter at GREEN. Develop a driving style that maximizes fuel efficiency. 			

NORMAL/ECON mode shown

- ECO Assist Scoring

Once you start your vehicle, make sure the MID shows the Ecological Drive Display on the display to view your Eco Assist score in real time.

Monitors the fuel efficiency of your driving style in real time and converts results into leaves, which are displayed in a series of five "plant" icons on the MID.



drive in a fuel-efficient manner, or

lose them if you drive inefficiently.





eco

lifetime score are displayed on the MID.


When you turn the ignition

off, your drive cycle and





eco score



Drive Cycle

Score

Lifetime Score

a new stage, a Stage Up Recognition icon briefly appears on the MID. When you reach the highest ranking, a trophy icon briefly appears.

Each time you reach

Eco Score

