
# SMART ENTRY WITH PUSH BUTTON START

Operate certain functions of your vehicle by simply having the remote transmitter within operating range. Available on EX.


## Unlocking the Doors



Grab either one of the front door handles when the vehicle is off. Wait until the doors unlock, then pull the handle to open.



## Locking the Doors



Press the door lock button on either front door handle when the vehicle is off.




#### Opening the Trunk



Press the trunk release button under the trunk handle.



## Engine Start/Stop Button



### Accessory or On Mode

Press ENGINE START/STOP once without pressing the brake pedal for Accessory mode. Press it again for On mode.

### Starting the Engine

Press and hold the brake pedal\*, then press ENGINE START/STOP.

\*For manual transmission, press and hold the clutch.

## Turning the Vehicle Off Shift to Park\*, then press ENGINE START/STOP.

\*For manual transmission, apply the parking brake.

Note: If you press ENGINE START/STOP and the shift lever is not in Park, the vehicle goes into Accessory mode.