
BASIC AUDIO OPERATION

Operate basic controls of your audio system using several convenient methods.

Steering Wheel Controls

- + **button**: Increase volume, or scroll up in a menu.
- **◆ button:** Go to previous stations
- button: Decrease volume, or scroll down in a menu.

or tracks.



SOURCE button: Select an audio source. or make a selection in

a menu. **button:** Go to next stations or tracks.

MENU button: From the audio screen, press and hold to display audio options.

Touchscreen Controls

From the Home screen, select Audio to view or control audio being played.

SOURCE: Select ~

an audio source.

Volume -

MENU: Choose menu options for the selected source.

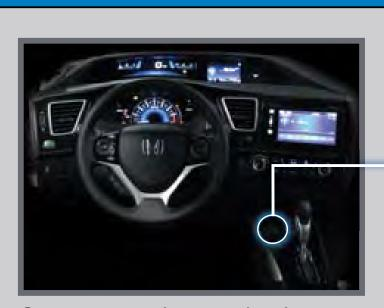


FM screen shown

Open/close tab: View and select presets or tracks.

Audio control: Tune to a station, change tracks, or other options.

USB/HDMI Connection



Connect your device only when your vehicle is stopped.



USB flash drive to the USB port in the front console. There is an additional USB port in the center console.

Connect an HDMI cable to the HDMI port.

iPod® OR USB FLASH DRIVE

Play audio files from your compatible iPod or USB flash drive through your vehicle's audio system. See your Owner's Manual for a list of compatible devices.

Playing Audio Files





- 2. From the Home screen, select Audio. Select Source and select the iPod or USB icon.
- 3. Use the touchscreen or steering wheel controls to change tracks.
- iPod is a trademark of Apple, Inc.

12:21

Touch items on the screen to make selections.

Searching for Music

center console.

I. From the Audio screen, select the open/close tab. 02 Song ABC

- 2. Select the left tab to view categories or folders. 3. Select a category or folder.
- 4. Select a track to begin playing.
- Albums **Podcasts**


Play stored or streaming audio from your compatible phone through your vehicle's audio system. Visit handsfreelink.honda.com to check if this feature is compatible with your phone.

BLUETOOTH R AUDIO

Playing Bluetooth Audio

Select the Bluetooth icon

from Source.





Album ABC

02 Song ABC

S CENT

- 2. From the Home screen, select Audio. Select Source and select the Bluetooth icon.
- 3. From your phone, open the desired audio player or app and begin playing. Sound is redirected to the audio system. Make sure the volume on your phone is properly adjusted.
- 4. Use the touchscreen or steering wheel controls to change tracks.

- Notes: You may need to enable additional settings on your phone for playback.
- The play/pause function and remote audio controls are not supported on all phones.

Operate your phone only when your vehicle is stopped.