
VOICE RECOGNITION

To keep your eyes on the road and hands on the wheel, use the Mini Talk button to say voice commands to operate certain vehicle features. For a full list of commands, say "Voice Help."

How It Works

The voice control system uses the steering wheel buttons and the microphones at the top of the screen.

To reduce the potential for driver distraction, certain manual functions may be inoperable or grayed out while the vehicle is moving. Voice commands are always available.



Pick-Up button: Answer an ~

a call, decline an incoming call,

or cancel an operation.

Talk button: Give voice -

Hang-Up/Back button: End -

incoming call.

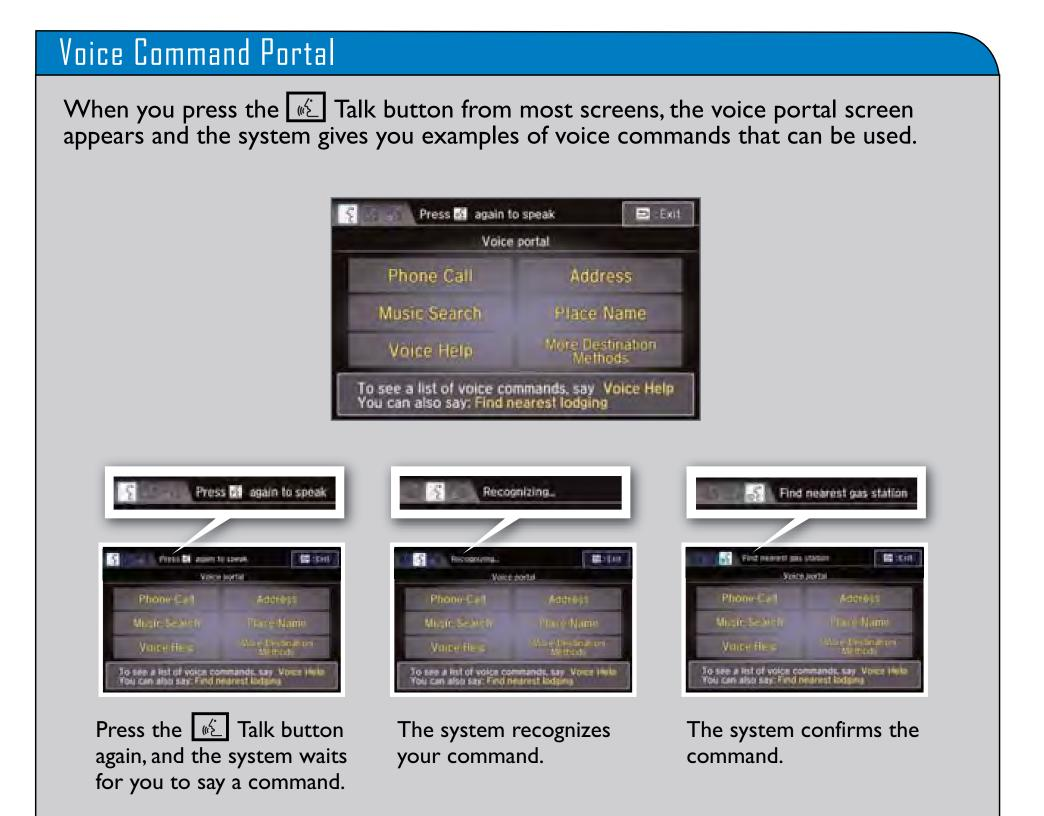
commands.



Microphones

Voice Command Tips

- When the Kalk button is pressed, all available voice commands are highlighted in yellow. To bypass the system prompts, press and release the Kalk button again to say a command.
- To hear a list of available commands at any time, press and release the 🔬 Talk button, then say "Voice Help."
- Speak in a clear, natural voice.
- Reduce all background noise. •
- Adjust the dashboard and side vents away from the microphone in the ceiling. •
- Close the windows.



Commonly Used Voice Commands

Here are some examples of commonly used voice commands, most of which are accepted on the Voice Portal screen. Try some of these to familiarize yourself with the voice command system.

Press and release the 📧 Talk button before you say a command.

General Commands

- Display map
- Display menu
- Display phone
- Display information
- Display audio screen
- What time is it?



Find Place Commands

• Find nearest:

- ATM - Honda dealer
- gas station airport - hospital
- Mexican
 - restaurant - bank
- post office
- charging station 120V/240V

Navigation Commands

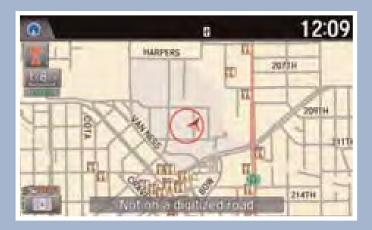
- How long/far to the destination?
- Display destination map
- Display entire route





Display Commands

- Display (or hide):
 - ATM
 - gas station
 - restaurant
- Display north up/heading up
- Zoom in/out
- Go home
- Display current location
- Display traffic



Press and release the <u>w</u> Talk button before you say a command.

Audio Commands

- Radio on
- Radio # FM/AM
- Radio preset 1/2/3/4/5/6
- DISC play
- DISC play track #
- DISC skip forward/back
- iPod/USB play

n I Phone Commands

- Call by name
- Call by number





Climate Control Commands

(if equipped)

- Air conditioner on/off
- Rear defrost on/off
- Climate control recirculate/ fresh air
- Fan speed up/down
- Temperature # degrees (# = 57 - 87)
- Temperature max hot/cold

Help Commands

• Voice help (list of all available commands by category)



